Project Report 14 October 2016 - 26 November 2023

Your Say Macleay Kempsey Road Safety Strategy



Visitors Summary

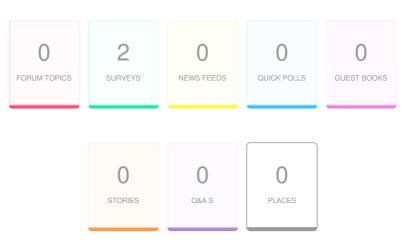
Highlights



Pageviews Visitors

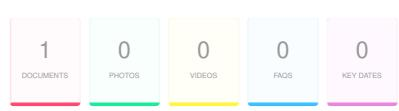
Aware Participants	98	Engaged Participants	26		
Aware Actions Performed	Participants	Engaged Actions Performed	Registered	Unverified	Anonymous
Visited a Project or Tool Page	98	-	riegistered	Giveniled	, monymous
Informed Participants	53	Contributed on Forums	0	0	0
Informed Actions Performed	Participants	Participated in Surveys	1	0	25
Viewed a video	0	Contributed to Newsfeeds	0	0	0
Viewed a photo	0	Participated in Quick Polls	0	0	0
Downloaded a document	21	Posted on Guestbooks	0	0	0
Visited the Key Dates page	0	Contributed to Stories	0	0	0
Visited an FAQ list Page	0	Asked Questions	0	0	0
Visited Instagram Page	0	Placed Pins on Places	0	0	0
Visited Multiple Project Pages	30	Contributed to Ideas	0	0	0
Contributed to a tool (engaged)	26				

ENGAGEMENT TOOLS SUMMARY



Tool Type	Engagement Tool Name	Tool Status	us Visitors	Contributors		
				Registered	Unverified	Anonymous
Survey Tool	Kempsey Shire Council Road Safety Strategic Plan	Archived	36	1	0	25
Survey Tool	Formal submission: Kempsey Road Safety Strategy and Actio	Archived	3	0	0	0

INFORMATION WIDGET SUMMARY



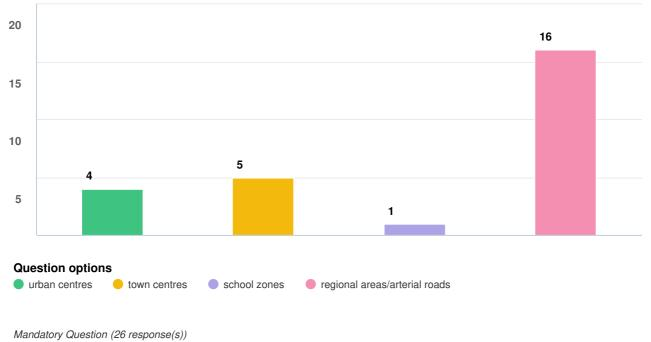
Widget Type	Engagement Tool Name	Visitors	Views/Downloads
Document	Road Safety Strategy Doco.pdf	21	22

ENGAGEMENT TOOL: SURVEY TOOL

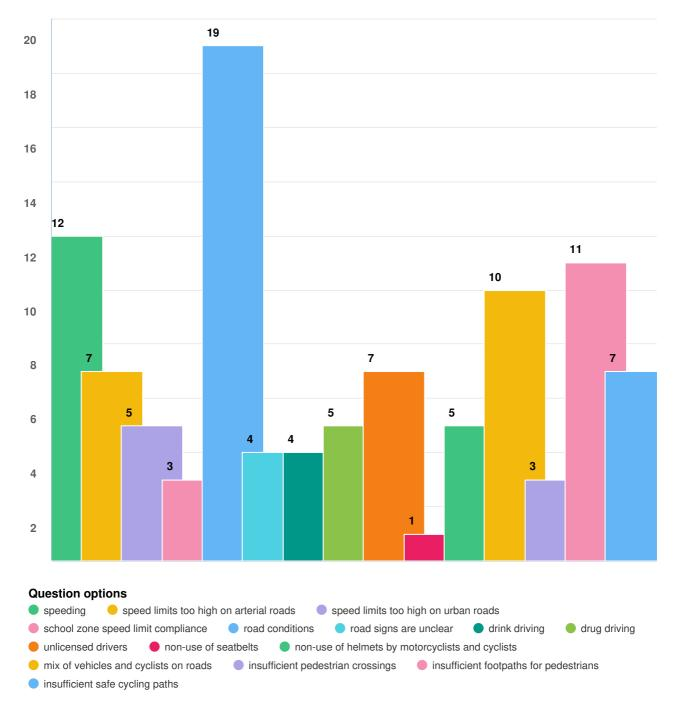
Kempsey Shire Council Road Safety Strategic Plan

Visitors 36	Contributors 26	CONTRIBUTIONS 26
-------------	-----------------	------------------

Within our Shire, in which of these areas is road safety a concern to you? (Choose 1)

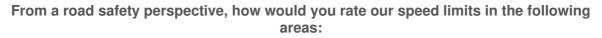


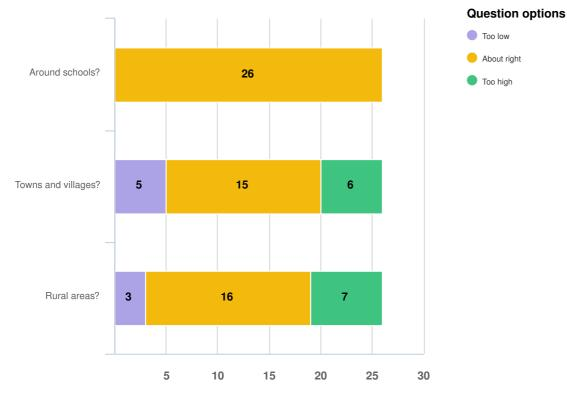
Question type: Checkbox Question



What are the top five road safety concerns you have?

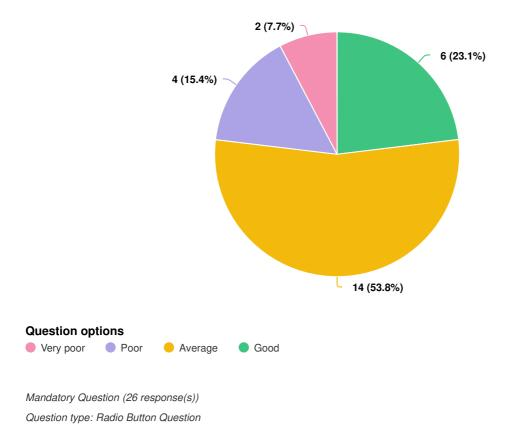
Mandatory Question (26 response(s)) Question type: Checkbox Question





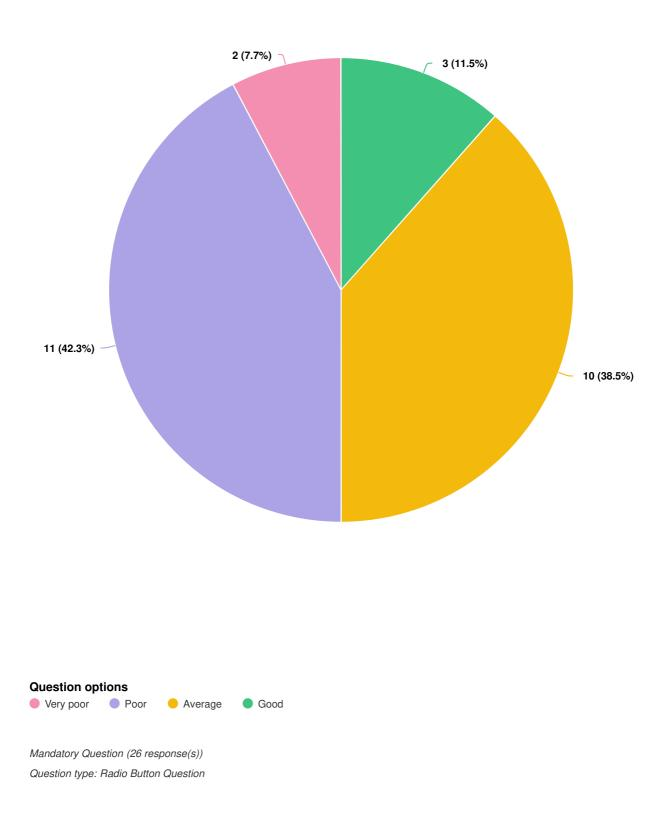
Mandatory Question (26 response(s)) Question type: Likert Question

Page 6 of 17

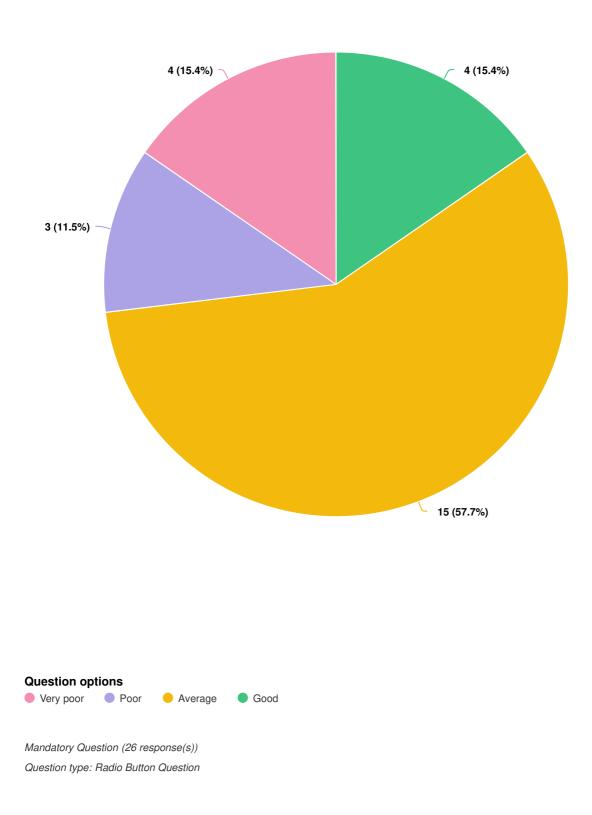


How would you rate the safety of our Shire's roads in towns and villages?





How safe would you rate Kempsey Shire's footpaths and cycle/shared paths?

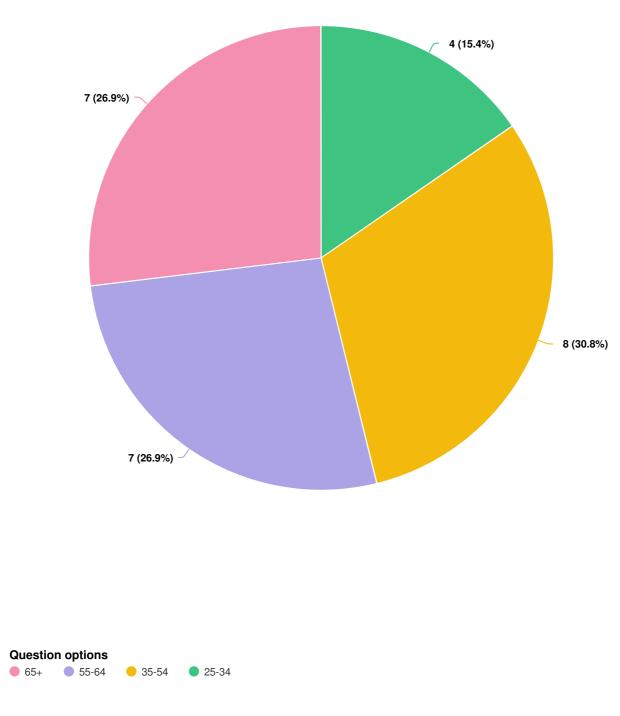


Which road users concerns you the most? Rank your answer from the list below. (With 1 indicating the road user of most concern to you.)

OPTIONS	AVG. RANK
Drivers	2.85
Motorcyclists	3.12
Cyclists	3.23
Heavy vehicle drivers	3.62
Pedestrians	4.08
Mobility scooter users	4.12
Mandatory Question (26 response(s))	

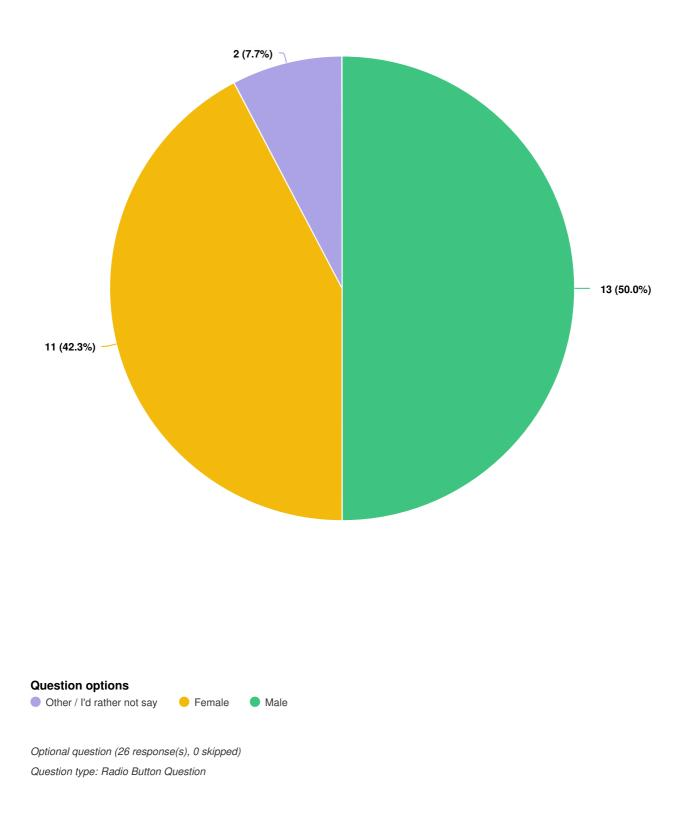
Question type: Ranking Question

How old are you?

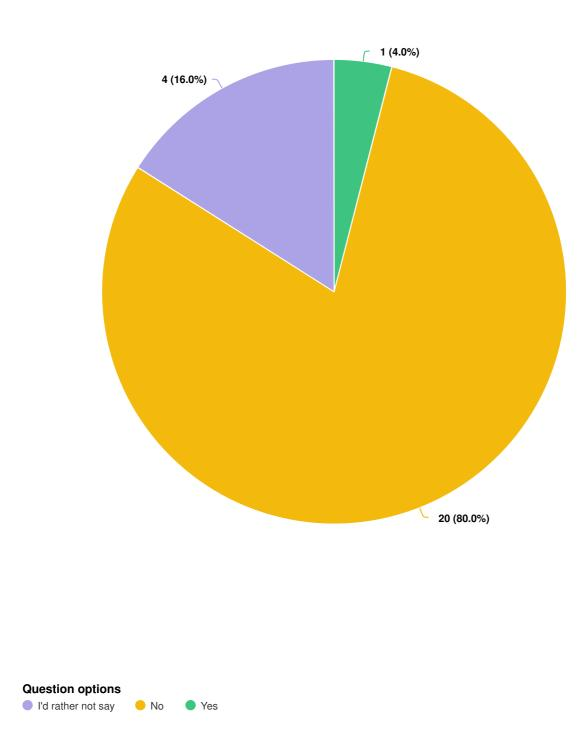


Optional question (26 response(s), 0 skipped) Question type: Radio Button Question

What gender do you identify as?

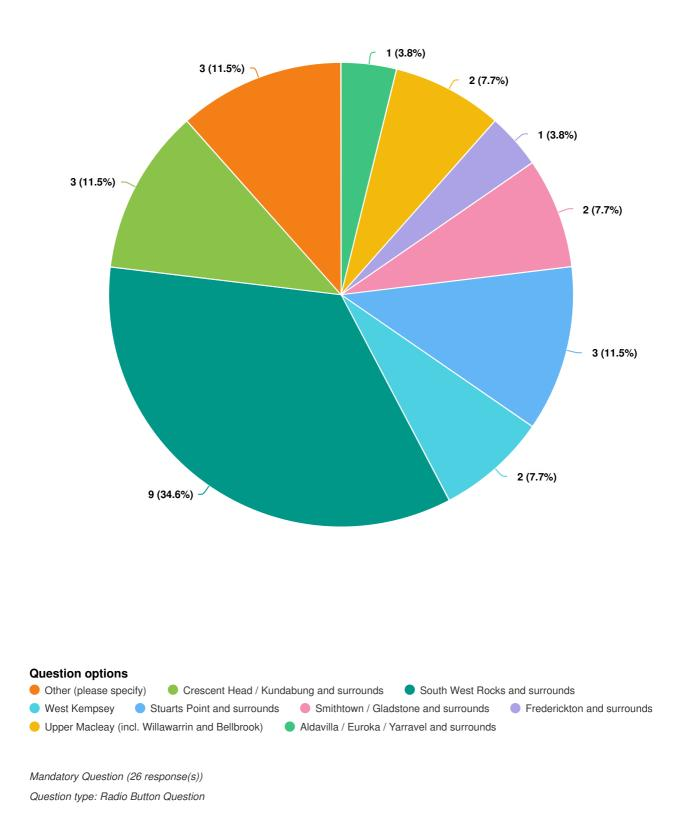




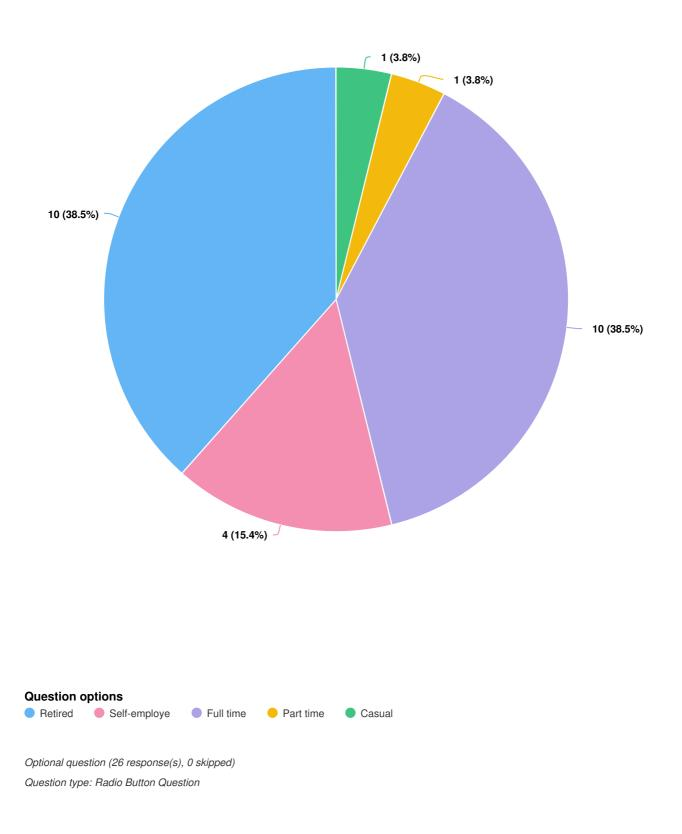


Optional question (25 response(s), 1 skipped) Question type: Radio Button Question

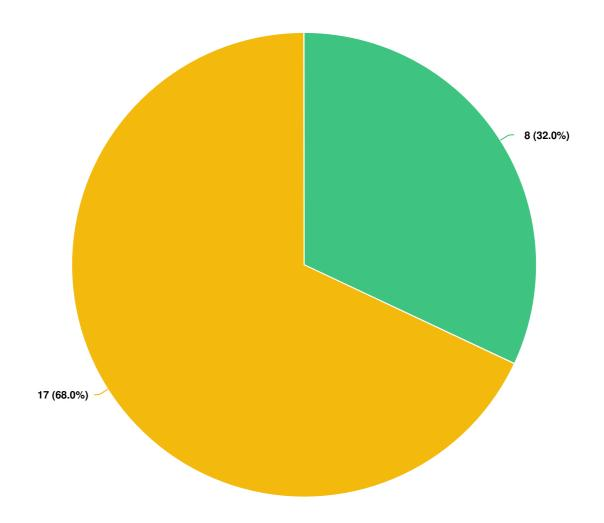




What is your employment status?



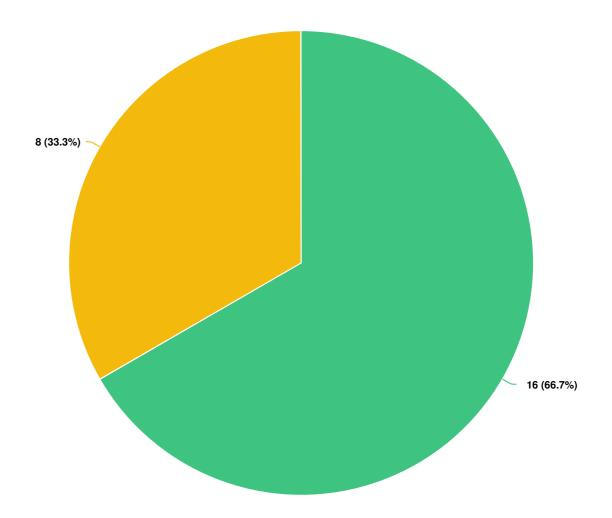
Do you live with one or more children under the age of 18?





Optional question (25 response(s), 1 skipped) Question type: Radio Button Question

I would like to subscribe to the enewsletter to keep updated on Council projects and strategies





Optional question (24 response(s), 2 skipped) Question type: Radio Button Question